GENUINE PARTS

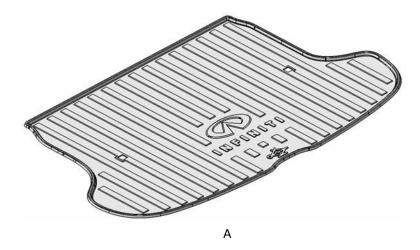


INSTALLATION INSTRUCTIONS

1.	DESCRIPTION:	Cargo Tray
2.	APPLICATION:	EX35
3.	PART NUMBER:	999C3 5U003 & 999C3 5U001

4. KIT CONTENTS:

Item	QTY	Description
Α	1	Cargo Tray



5. TOOLS REQUIRED:

• N/A

6. PRE-INSTALLATION CAUTIONS/NOTES:

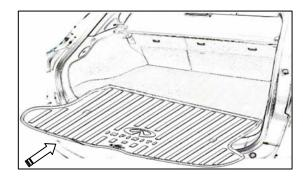
• To maintain the luster of your tray, clean with a cloth as required using standard automotive vinyl, leather and upholstery cleaners or soap and water

A WARNING

• Your tray is designed to transport normal cargo contents. Flammable or dangerous materials should not be transported in your vehicle at any time. If any corrosive chemicals are spilled on your tray it should be cleaned as described above.

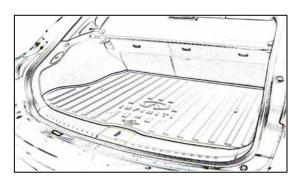
INSTALLATION INSTRUCTIONS - Cargo Tray

7. INSTALLATION PROCEDURE:



Place tray item A in rear cargo area
See Figure 1

Figure 1



2. Ensure tray sits flat on floor See Figure 2

Figure 2